

Greaves Cotton Limited

Investor Presentation Q1 FY19



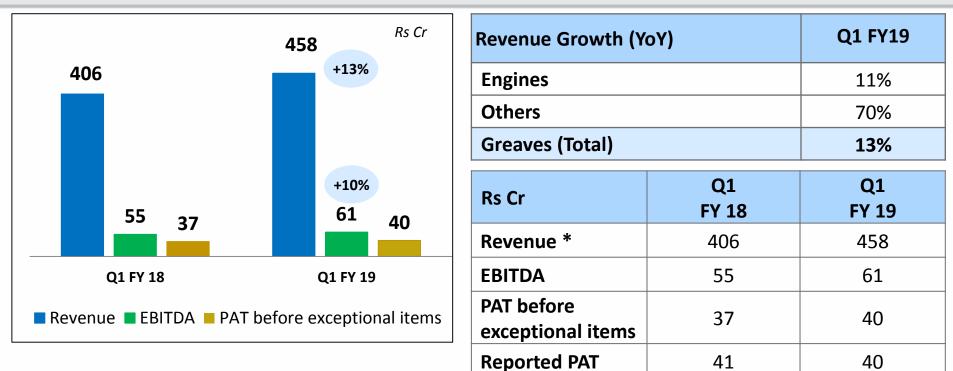
- Statements in this presentation, particularly those which relate to management's views and analysis, describing the Company's objectives, projections, estimates and expectations may constitute "forward looking statements" within the meaning of applicable laws and regulations.
- Actual results might differ materially from those either expressed or implied



Performance Q1 FY19

Financial Performance Snapshot





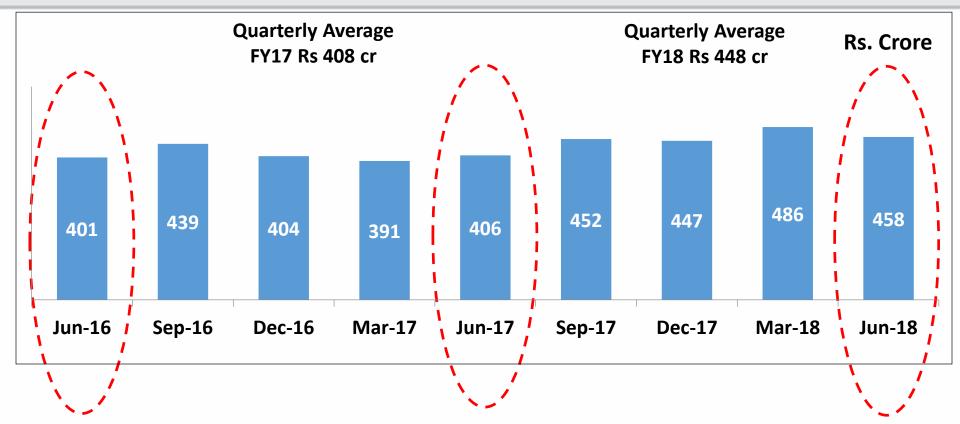
Key Highlights

- Q1 Revenue at Rs 458 Cr (+13% YoY)
- All businesses showing good momentum and growth
- RMC adverse due to commodity inflation, partly offset by cost control measures

* GST comparable numbers

Quarterly Revenues

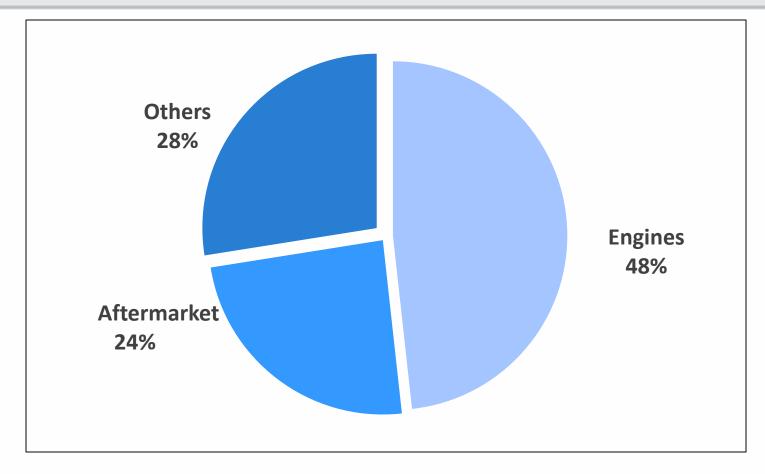




DOUBLE DIGIT GROWTH FOR LAST THREE CONSECUTIVE QUARTERS

Revenue by Business (Q1 FY19)





• Others includes Genset, Agri equipment and Trading

Financial Results

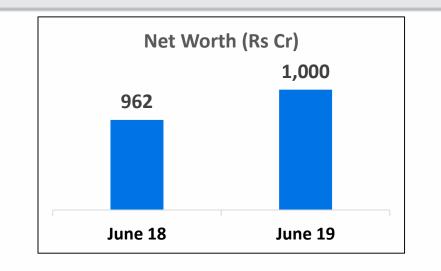


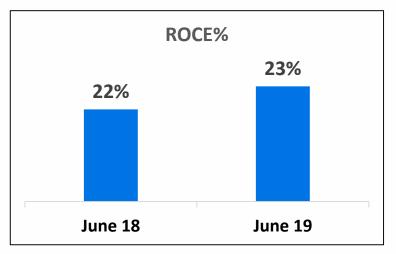
Particulars (Rs Cr)	Q1 FY 18	Q1 FY 19	Growth %
Net Income from Operations	406	458	13%
Material Consumed	272	309	
Employee Cost	42	47	
Others Expenses	37	41	
EBIDTA	55	61	10%
EBIDTA Margin	13.6%	13.3%	
PBT before exceptional item	54	58	
PAT before exceptional item	37	40	7%
Post tax exceptional (Expenses)/Income	4	0	
Profit for the year	41	40	

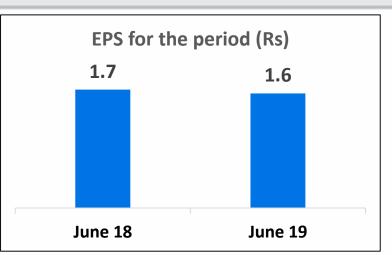
• Effective Tax Rate at 31.5% (Q1 FY19) vs. 30.9% (Q1 FY18)

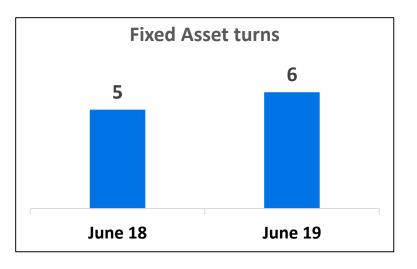
Key Financial Metrics





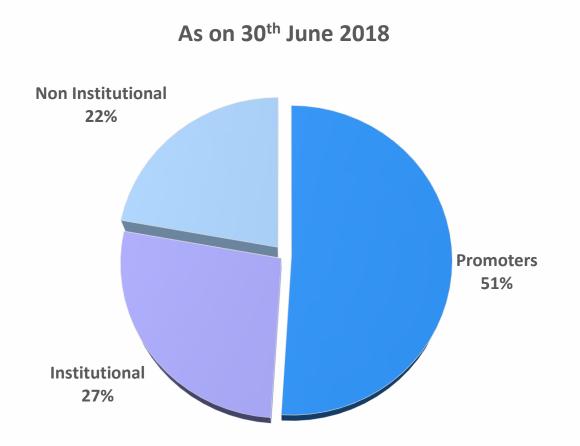






Share Holding Pattern





Q1 Key Initiatives

MSO

ENABLES EXTREME PERFORMANCE.



- Greaves Care ramp up continues, at 74 outlets, servicing 6000+ vehicles every month
- 3W Multi-brand parts portfolio ramped-up to 80% coverage, ٠ Fuchs lubricants distribution started
- Electric Pumps range eHD Pumpsets launched pan-India ٠

ग्रीव्स केयर


र्यं वेभव तस्यी एन्टरप्राइजेस

GREAVES

GENSETS

MAA VAIBHAV AKSHMI ENTERPRISE









End of document