GREAVES

WELCOME INVESTOR MEET | FEB 2020




- Statements in this presentation, particularly those which relate to management's views and analysis, describing the Company's objectives, projections, estimates and expectations may constitute "forward looking statements" within the meaning of applicable laws and regulations.
- Actual results might differ materially from those either expressed or implied

With 160 years of trust & legacy, Greaves is transforming, yet again !

Greaves is India's diversified Engineering Conglomerate











GREAVES

MAKING IN INDIA SINCE DECADES





Greaves presents an unparalleled reach in India



Bangalore

6,000+ CUSTOMER TOUCH POINTS

The second secon

18

COUNTRIES

PRESENCE





GREAVES



GREAVES RETAIL OUTLETS

Adding "More to Life", in a small yet significant way !





More Applications | More Possibilities | More to Life













#DoMoreWithGreaves

AFFORDABLE





DIVERSIFIED





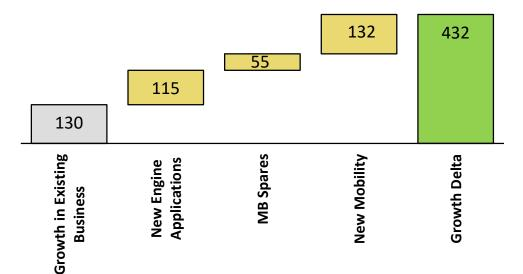
SUSTAINABLE SOLUTIONS

RELIABLE SOLUTIONS

Greaves 2.0 Strategy delivering results: 400 Cr + New Revenue Streams added over past three years



400 Cr+ incremental annual topline added since FY17, 70% from new areas



Greaves taking leadership in Last Mile Mobility



Greaves 2.0 Strategy delivering results

Zero to 130+ Cr in New Mobility Businesses in 2 years





380+ Outlet/ **20K** Customers Ampere/ Greaves Care/ Retail







GREAVES

Transformation continues ...

We are Future Ready!

GREAVES

PATH BREAKING TECHNOLOGY - BS VI

st





BSVI COMPLIANT 3 WHEELER CLEAN DIESEL ENGINE

MILEAGE MEIN HIT, PARYAWARAN KE LIYE FIT **#MOVEFORMORE**



We happily present to you the world's first cleanest single cylinder BS VI diesel engine



The launch of our single-cylinder BS-VI Diesel engine for 3W application is a milestone not just for us but also for the automobile industry in the country.

> Ravi Damodaran Chief Technology Officer



We are Future Ready! Introducing revolutionary CREST engine with leanburn technology



UPTO **30%** HIGHER FUEL EFFICIENCY

UPTO 30%

CREST ENGINE (CLEAN RESPONSIBLE TECHNOLOGY)

Benefits Economy. Benefits Ecology

We are Future Ready! Powering Progress

GREAVES



Military Installations





Cement Industries



Construction



Airports

Industrial Projects







Portable Generator Set 2.5kVA - 7.5kVA



Industrial Generator Set 10kVA - 1250kVA





& Many More...



We are Future Ready! Boosting Farm Mechanisation



GREAVES





We are Future Ready!

Improving productivity through small and large non-automotive engines





Industrial Engines





Small Engines















Small Industrial Engines



We are Future Ready! "Service Assurance" that matters

GREAVES



✓ Any Fuel ✓ Any Brand ✓ Any Make ✓ Any City ✓ Any Vehicle Type

We are Future Ready! New Horizons with Ampere Electric 2W





SWITCH TO ELECTRIC.

Choose from a wide range of **E-Scooters.**

#ChangeForGood #Clean2020WithAmpere



We are Future Ready! New Horizons with Ampere Electric 2W







GREAVES

We are Future Ready! Serving the last mile commercial mobility with E rickshaw

E-Rickshaw On, कमाई On

- * empowered to do more tips
- * @nd-to-end transportation
- * energy efficiency

- * employability
- * @co-friendly
- * @arnability







E-Rick/ E-Loader (LI/ LA Battery) Generating employment, Improving Life Zero Emission, Zero Noise





Making India Switch to electric easy with special finance options







Motion, Progression, Transformation

GREAVES

We are Future Ready! Next Gen Clean Mobility Retail Outlets – 380 & Counting



GREAVES

Building An Ecosystem of Partnership & Trust Sustainable communities through CSR Programs













Engage | Enable | Empower

Some Testimonials of our Partnership & Trust

GREAVES

Certificate of TPM SIGNIFICANT ACHIEVEMENT AWARD,

by CII (Confederation of Indian Industry)





Exercising higher standards of excellence in

Aurangabad plant bags FIRST PRIZE AT 'INDUSTRIAL SAFETY AND HEALTH AWARDS'







Awarded 'MICRO POWER OF THE YEAR'

from Indian Chamber of Food and Agriculture.



Awarded **'ACEF ASIAN LEADERSHIP AWARD'** for excellence in CSR

EV Mentorship for better future of Mobility Tie-up with RV College of Engineering



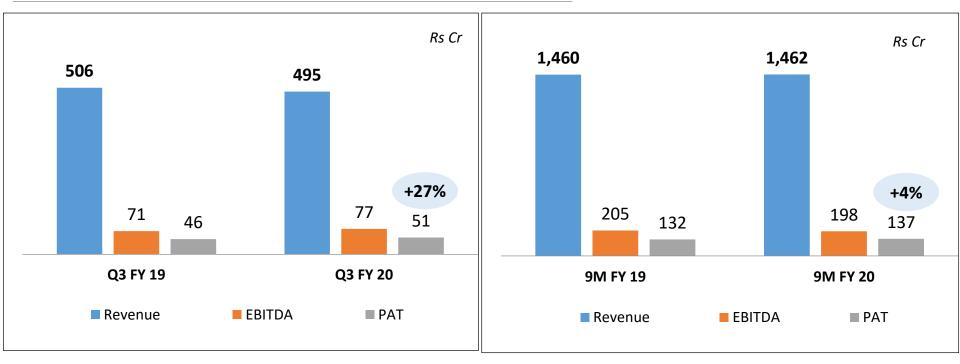


GREAVES

Q3 & 9M - FY20 Financial Highlights

Financial Performance Snapshot



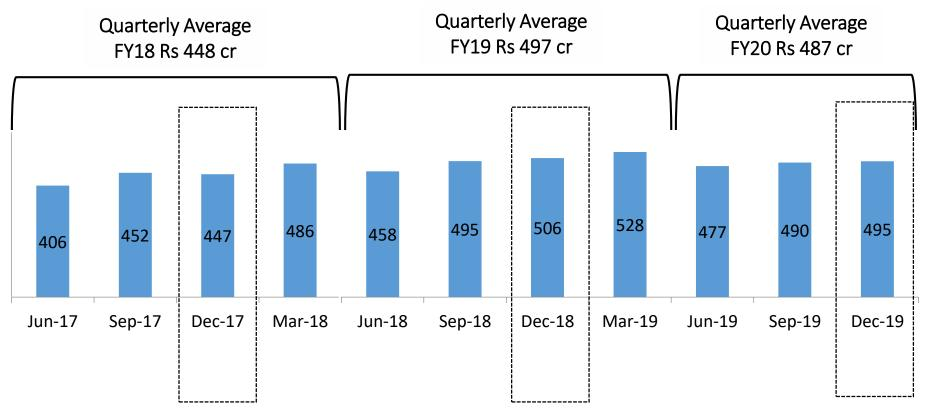


Key Highlights

- Q3 Revenue at Rs. 495 Cr (-2% vs last year), 9M Revenue at Rs. 1462 cr (Similar as last year)
- Q3 EBDITA at 15.6% (13.9% vs last year), 9M EBDITA at 13.5% (14.0% vs last year)

Quarterly Revenues (Rs Cr)

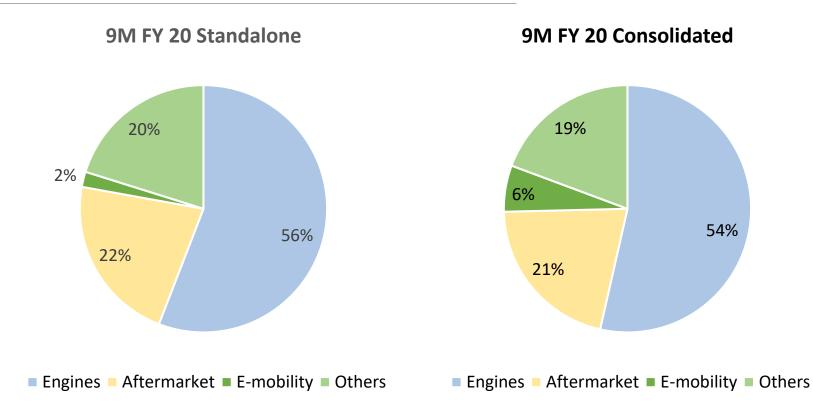




Revenues are GST comparable numbers

Revenue by Business (9M FY20)

GREAVES



Others includes Gensets, Agri equipment and Trading

Volumes by Business



| Business | Q3 FY19 | 9M FY19 | Q3 FY20 | 9M FY20 |
|----------------------|---------|---------|---------|---------|
| Engine | | | | |
| 3W | 69097 | 210394 | 77148 | 208902 |
| 4W | 4613 | 14963 | 1428 | 5565 |
| Others | 8,459 | 16707 | 8,649 | 29654 |
| Total Engine | 82169 | 242064 | 87225 | 244121 |
| Auxilary Power | | | | |
| Gensets | 969 | 3035 | 842 | 2895 |
| Total Auxilary Power | 969 | 3035 | 842 | 2895 |
| Agri | | | | |
| Pumpset | 28,720 | 81482 | 13,189 | 47369 |
| Power Tiller | 655 | 3451 | 267 | 1841 |
| Other LAE | 895 | 3664 | 609 | 2471 |
| Total Agri | 30,270 | 88,597 | 14,065 | 51,681 |
| ЕМВ | | | | |
| E-2W | 4046 | 10871 | 4944 | 13358 |
| E-Rick | 385 | 429 | 1565 | 3464 |
| Total EMB | 4431 | 11300 | 6509 | 16822 |

Financial Results



| Particulars (Rs Cr) | Q3 FY 19 | Q3 FY 20 | Growth % |
|--|----------|----------|----------|
| Net Income from Operations | 506 | 495 | -2% |
| Material Consumed | 346 | 333 | |
| Employee Cost | 42 | 42 | |
| Others Expenses | 47 | 43 | |
| EBIDTA | 71 | 77 | 9% |
| EBIDTA Margin | 13.9% | 15.6% | |
| PBT before exceptional item | 68 | 68 | |
| PAT before exceptional item | 46 | 51 | 11% |
| Post tax exceptional (Expenses)/Income | -3 | 3 | |
| Profit for the period | 43 | 54 | 26% |

*ETR for Q3 FY20 is 25.3% vs Q3 FY19 at 31.7%

- Exceptional items for FY20 includes Sale of Property Rs. 6 cr & Employee Separation cost Rs. 1 cr, FY19 includes provision of fixed deposit with IL&FS

Financial Results



| Particulars (Rs Cr) | 9M FY 19 | 9M FY 20 | Growth % |
|--|----------|----------|----------|
| Net Income from Operations | 1460 | 1462 | 0% |
| Material Consumed | 990 | 992 | |
| Employee Cost | 132 | 130 | |
| Others Expenses | 132 | 142 | |
| EBIDTA | 205 | 198 | -4% |
| EBIDTA Margin | 14.0% | 13.5% | |
| PBT before exceptional item | 198 | 174 | |
| PAT before exceptional item | 196 | 177 | -10% |
| Post tax exceptional (Expenses)/Income | -3 | 6 | |
| Profit for the year | 132 | 137 | 4% |

*ETR for 9M FY20 is 25% vs 9M FY19 at 31.6%

- Other Expenses includes provision of Rs. 9 crore on account of doubtful debts

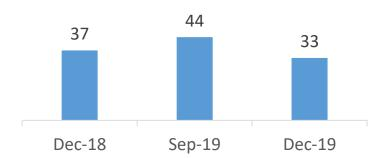
- Exceptional items for FY20 includes Sale of Property Rs. 11 cr & Employee Separation cost Rs. 1 cr, FY19 includes provision of fixed deposit with IL&FS



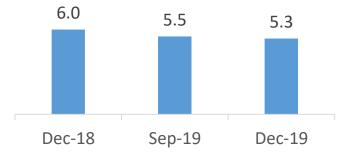
| Particulars (Rs Cr) | 9M FY 20 | FY 19 |
|---------------------|----------|-------|
| Net Revenue | 63.2 | 53.6 |
| RMC % | 75.7% | 82.0% |
| Expenses | 25.7 | 12.1 |
| EBIDTA | -10.6 | -2.4 |
| EBIDTA % | -16.8% | -4.4% |
| PAT | -12.3 | -9.0 |

Key Financial Metrics

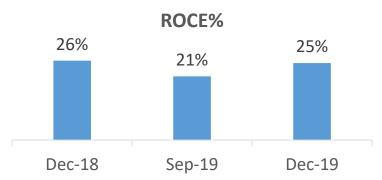
GREAVES



Net Working Capital (No of Days)



Fixed Asset turns





To Summarize....

GREAVES

GCL Financial Performance Summary

| STANDALONE | Q3 FY19 | Q3 FY20 | YTD FY19 | YTD FY20 |
|------------|---------|---------|----------|----------|
| Revenue | 506 | 495 | 1460 | 1462 |
| EBITDA | 71 | 77 | 205 | 198 |
| PAT | 43 | 54 | 132 | 137 |
| NWC (Days) | 36 | 33 | 36 | 33 |

| CONSOLIDATED | Q3 FY19 | Q3 FY20 | YTD FY19 | YTD FY20 |
|--------------|---------|---------|----------|----------|
| Revenue | 522 | 520 | 1475 | 1525 |
| EBITDA | 71 | 73 | 205 | 187 |
| PAT | 41 | 49 | 130 | 127 |
| NWC (Days) | 39 | 38 | 39 | 38 |

Key Highlights

BSVI launched, Production ramp-up initiated

Non-Auto Engines grew 84% to 120 Cr (9M FY20)

GCL completes 100% acquisition of Ampere

Ampere new E-2W model 'Elite' launched

E-Rick sales touch 4 Cr monthly run rate

Greaves Retail footprint expanded to 380+

Working capital reduced from 36 days to 33 days

Fixed Costs maintained at FY19 levels



MORE PRODUCTS MORE APPLICATIONS MORE POSSIBILITIES MORE TO LIFE THANK YOU

