

Greaves Cotton Limited

Investor Presentation Q3 FY18



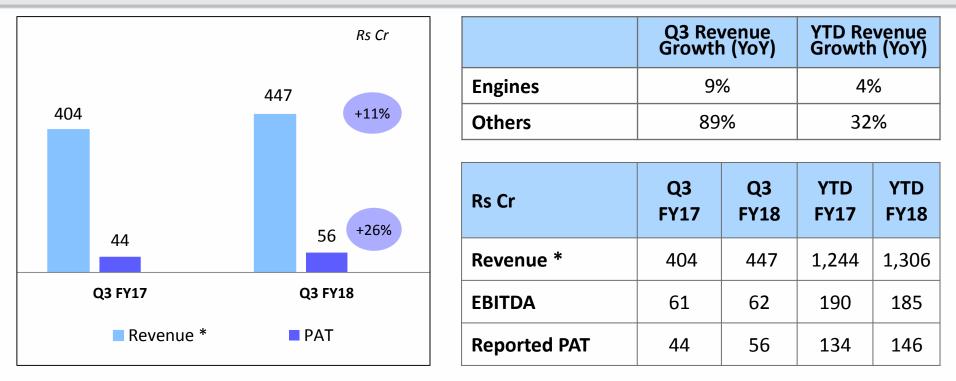
- Statements in this presentation, particularly those which relate to management's views and analysis, describing the Company's objectives, projections, estimates and expectations may constitute "forward looking statements" within the meaning of applicable laws and regulations.
- Actual results might differ materially from those either expressed or implied



Performance Q3 and 9 months FY 18

Financial Performance Snapshot





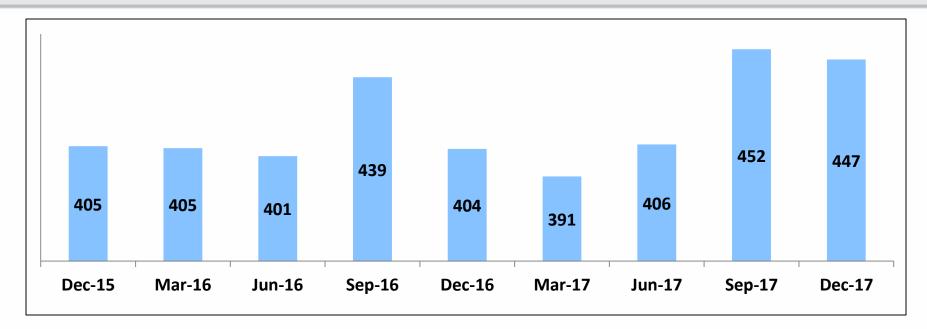
Key Highlights

- Q3 Revenue at 447 Rs. Cr (+11% vs last year), YTD at +5%
- All businesses showing good momentum and growth.
- Gross Margins adverse due to changeover from BSIII to BSIV and commodity inflation
- EBITDA maintained by cost control measures

* GST comparable numbers

Quarterly Revenues





Q3 FY 17	Q3 FY 18	Growth %	Particulars (Rs Cr)	9M FY 17	9M FY 18	Growth %
394	428	9%	Engines	1,204	1,254	4%
10	19	89%	Others	40	52	32%
404	447	11%	Total	1,244	1,306	5%

NO DEMONETISATION IMPACT IN TOPLINE in Q3

Revenues are GST comparable numbers

Financial Results- Q3



Particulars (Rs Cr)	Q3 FY 17	Q3 FY 18	Growth %
Gross Income from Operations	450	447	
Less : Excise Duty	-46	0	
Net Income from Operations	404	447	11%
Material Consumed	64.2%	67.4%	
Employee Cost	42	42	
Others Expenses	42	41	
EBIDTA from Continuing Operation	61	62	3.3%
EBIDTA Margin	15.0%	14.0%	
Depreciation	12	13	
Other Income	10	9	
PBT before exceptional item	59	58	-1%
Exceptional (Exp.)/Income	2	23	
Тах	16	25	
PAT from Continuing Operation	44	56	
Loss from discontinued operations (net of tax)	-0	-	
Profit for the year	44	56	26%

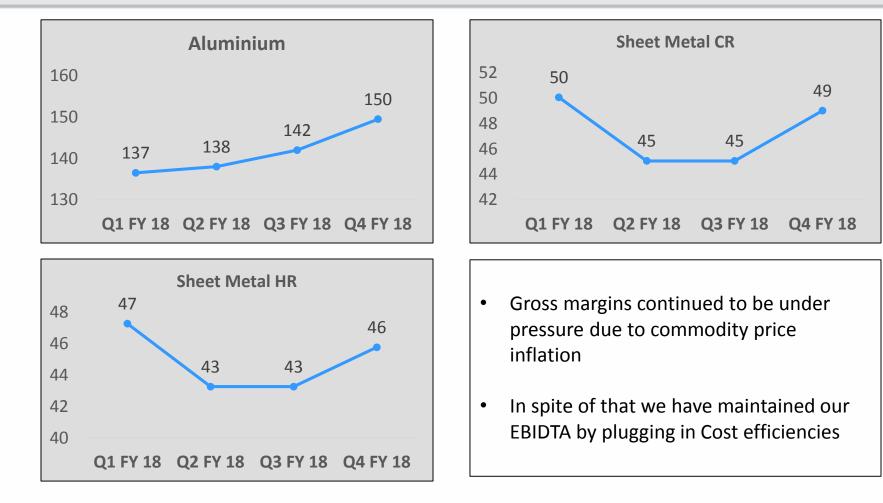
Financial Results- 9M



Particulars	9M FY 17	9M FY 18	Growth %
Gross Income from Operations	1,384	1,354	
Less : Excise Duty	-141	-48	
Net Income from Operations	1,244	1,306	5%
Material Consumed	64.3%	67.2%	
Employee Cost	122	129	
Others Expenses	132	114	
EBIDTA from Continuing Operation	190	185	-2.5%
EBIDTA Margin	15.3%	14.2%	
Depreciation	34	39	
Other Income	34	30	
Interest	1	0	
PBT before exceptional item	190	176	-7%
Exceptional (Exp.)/Income	-1	35	
Тах	52	65	
PAT from Continuing Operation	137	146	
Loss from discontinued operations (net of tax)	-3	-	
Profit for the year	134	146	9%

Commodity Inflation





Key Financial Metrics



Particulars	9M FY 17	9M FY 18
EBIDTA %	15%	14%
Net working capital (Days)	40	33
ROCE%	27	24
Fixed Asset turns	4	4
Cash and Cash Equivalent	510	566

Key Initiatives



- Greaves is re-inventing the Last Mile Transportation space with a wide range of fuel agnostic products & solutions in Diesel, CNG/Petrol & Electric Mobility space along with a fast growing network of Greaves Care to cater to the needs of 3W & micro 4W segment.
- Our products & solutions are showcased at the Auto Expo 2018.
 - Diesel and CNG/Petrol portfolio on track for BS-VI launch, customer tie ups in progress.
 - New breakthrough technology for CNG/Petrol 2W & 3W segment being developed in partnership with Pinnacle Engines.
 - Electric drive train and full electric solution for 3W OEMs being developed in partnership with Altigreen Propulsion Labs.
- E3 Electric concept vehicle with Greaves electric powertrain also on display Auto Expo.
- Strengthening Gensets business through focus state approach and marketing initiatives to improve market share and reach.
- Expanding pump sets and light agri equipment portfolio.
- Expanding 3W multi-brand spares portfolio and network. Entering 3rd party distribution through partnerships.
- Piloting Greaves Care business model in 30+ outlets across India.

Greaves Care

One stop shop for all service needs of the last mile user





Auto Expo 2018

Greaves reinvents last mile mobility solutions in India with class-leading new technologies & solution





Fuel Agnostic solutions



BSVI Ready solutions



E3 - Futuristic 3W EV concept



End of document